# HEALTH CARE SPENDING AND QUALITY BENCHMARKS



**HEALTH CARE COMMISSION, DECEMBER 6, 2018** 

Kara Odom Walker, MD, MPH, MSHS
Cabinet Secretary
Department of Health and Social Services

Τ

### GOVERNOR SIGNS EXECUTIVE ORDER #25 ESTABLISHING **HEALTH CARE BENCHMARKS**





# HEALTH CARE SPENDING BENCHMARK

#### HEALTH CARE SPENDING BENCHMARK

- On Nov. 20, Governor Carney signed Executive Order (EO) 25 in Wilmington.
- EO establishes a Subcommittee of DEFAC for setting the health care spending benchmark for calendar year 2019. Expected to be set in December and be between 3.8% and 4.0%.
- For subsequent calendar years, the benchmark will be:
  - ≥2020: 3.5% per capita Potential Gross State Product (PGSP) growth rate
  - **>**2021: 3.25%
  - **>** 2022: 3.0%
  - **>**2023: 3.0%

### HEALTH CARE SPENDING BENCHMARK: DEFAC SUBCOMMITTEE

#### The membership of the Subcommittee will include:

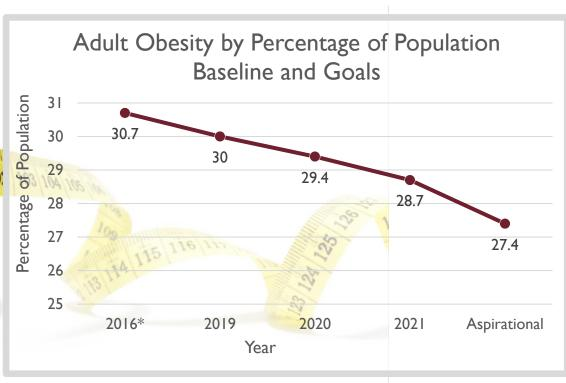
- A Chair and Vice-Chair, both of whom shall be members of DEFAC and have health care expertise. Appointed by the DEFAC Chair.
- 3 existing members of DEFAC appointed by the DEFAC Chair.
- 2 members representing health economists, appointed by the Governor.
- 2 members representing quality improvement experts from 2 health care systems or hospitals, which operate in the state, appointed by the Governor.



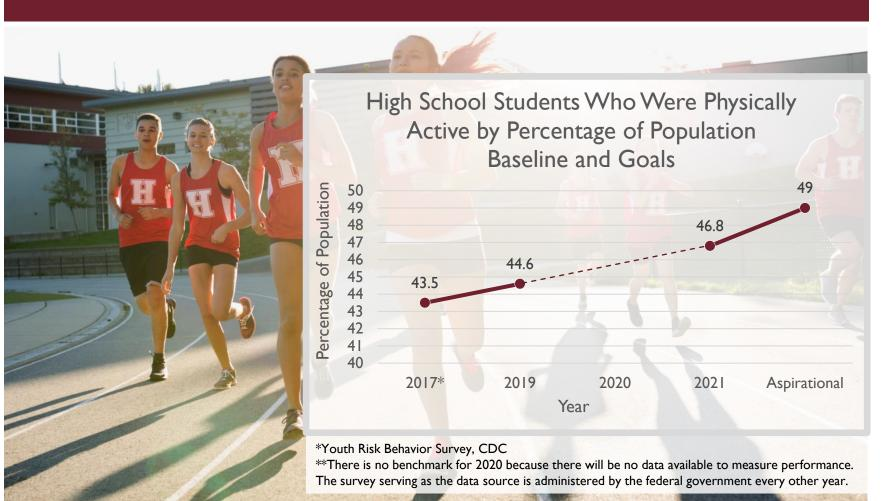
# HEALTH CARE QUALITY BENCHMARK

### QUALITY BENCHMARK FOR ADULT OBESITY





# QUALITY BENCHMARK FOR HIGH SCHOOL STUDENTS WHO WERE PHYSICALLY ACTIVE



## QUALITY BENCHMARK FOR OPIOID-RELATED OVERDOSE DEATHS

308
overdose deaths in 2016

345

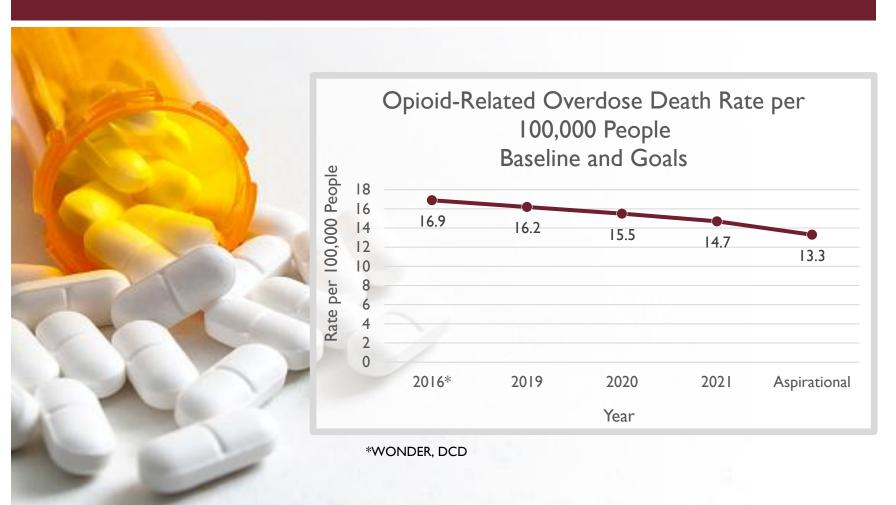
overdose deaths in 2017 (double the deaths recorded 5 years earlier)

suspected overdose deaths in 2018 (as of December 3)

Record Total Number of Deaths in Delaware

SUSPECTED OVERDOSES

# QUALITY BENCHMARK FOR OPIOID-RELATED OVERDOSE DEATHS

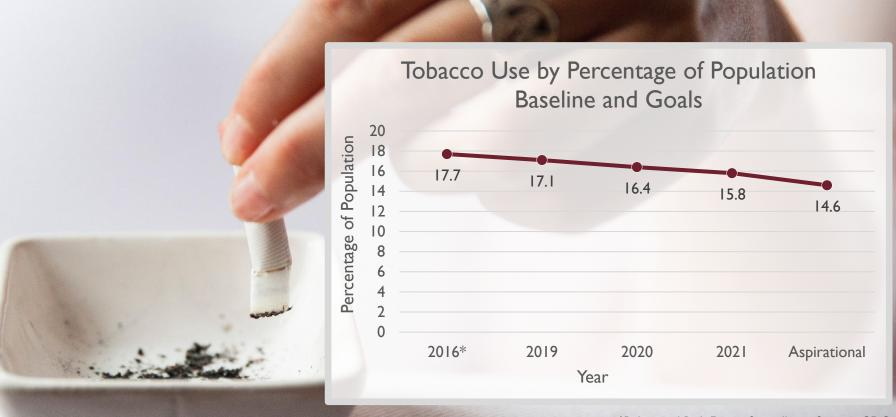


## QUALITY BENCHMARK FOR CONCURRENT USE OF OPIOIDS AND BENZODIAZEPINES

■ Benchmark Values: Residents per I,000 with overlapping prescriptions to be determined for 2020 and 2021 and for the aspirational benchmark after insurer data are obtained by the State during 2019.

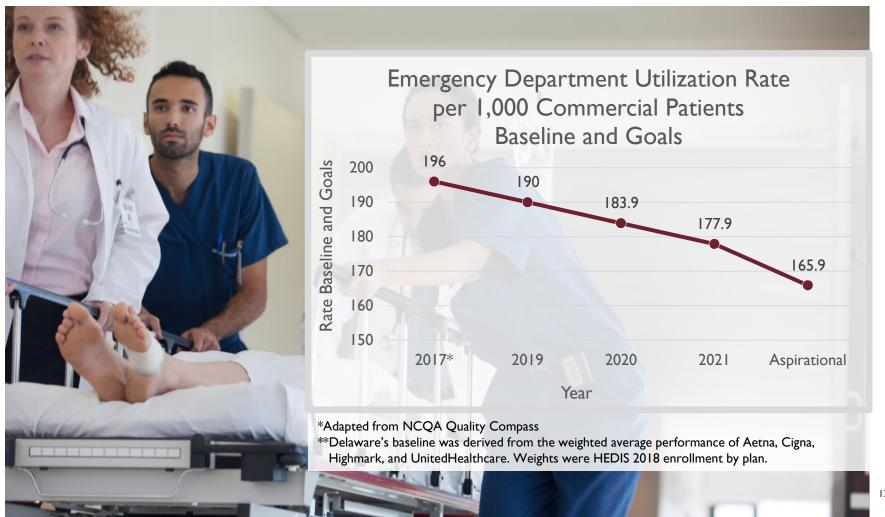


### QUALITY BENCHMARK FOR TOBACCO USE

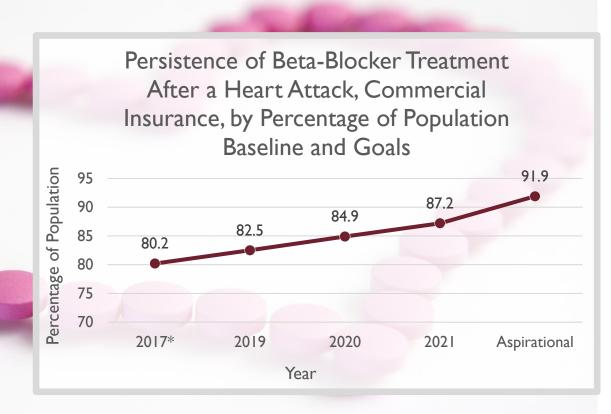


\*Behavioral Risk Factor Surveillance System, CDC

### QUALITY BENCHMARK FOR EMERGENCY DEPARTMENT **UTILIZATION RATE**



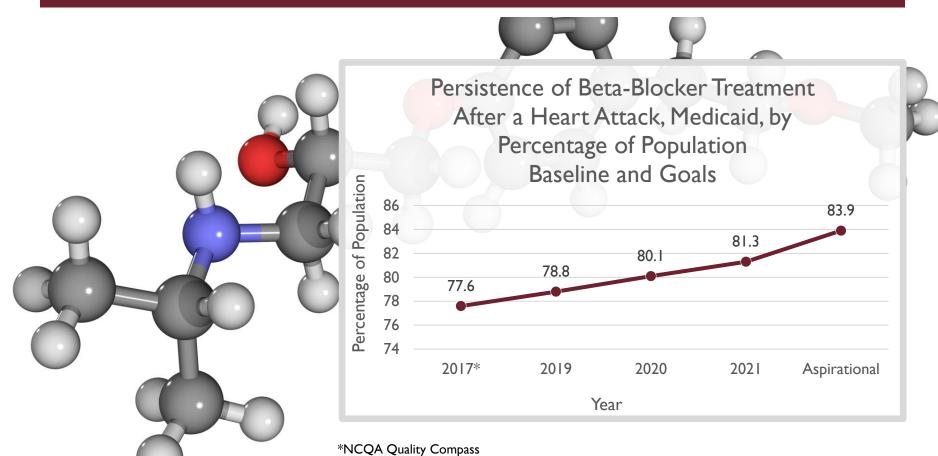
# QUALITY BENCHMARK FOR PERSISTENCE OF BETA-BLOCKER TREATMENT AFTER A HEART ATTACK—COMMERCIAL INSURANCE



<sup>\*</sup>NCQA Quality Compass

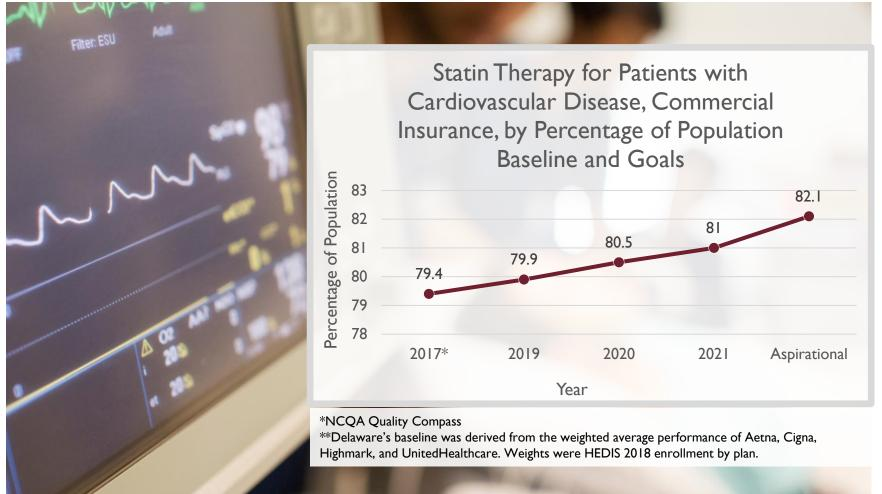
<sup>\*\*</sup>Delaware's baseline is Highmark's baseline rate, as Highmark was the only plan with commercial data available in NCQA's Quality Compass for HEDIS 2018.

## QUALITY BENCHMARK FOR PERSISTENCE OF BETA-BLOCKER TREATMENT AFTER A HEART ATTACK—MEDICAID

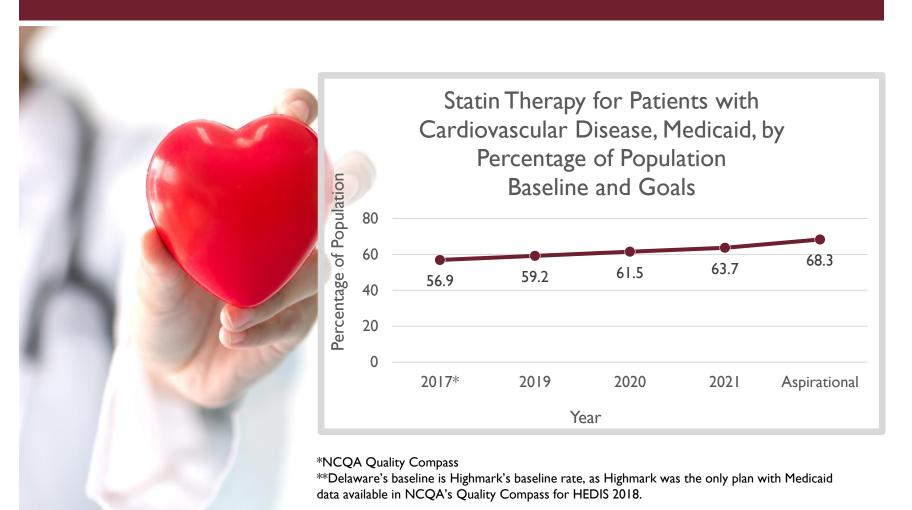


<sup>\*\*</sup>Delaware's baseline is Highmark's baseline rate, as Highmark was the only plan with Medicaid data available in NCQA's Quality Compass for HEDIS 2018.

### QUALITY BENCHMARK FOR STATIN THERAPY FOR PATIENTS WITH CARDIOVASCULAR DISEASE— COMMERCIAL INSURANCE



## QUALITY BENCHMARK FOR STATIN THERAPY FOR PATIENTS WITH CARDIOVASCULAR DISEASE—MEDICAID



### HEALTH CARE BENCHMARKS: WHAT'S NEXT?

- By Jan. 31, 2019: DHSS Secretary will publish a technical manual with the methodology for the spending and quality benchmarks.
- By May 3 Ist of each year: DEFAC will report to the Governor and the Health Care Commission on any changes to the spending benchmark approved by DEFAC.
- 4<sup>th</sup> quarter of each year: HCC will report on the performance relative to the spending and quality benchmarks.
- Ongoing: HCC will engage providers and community partners in discussion -- with the State and each other -- about how to reduce variation in cost and quality, and to help the State perform well relative to each benchmark.



### **THANK YOU**