

Weekly Influenza Report Week 27 (07/05/09-07/11/09)

National Synopsis: Seasonal Influenza

During week 27 (July 5-July 11, 2009), influenza activity decreased in the United States, however there are still higher levels of influenza-like illness than is normal for this time of year.

- One thousand two hundred seventy-eight (23.8%) specimens tested by U.S. World Health Organization (WHO) and National Respiratory and Enteric Virus Surveillance System (NREVSS) collaborating laboratories and reported to CDC/Influenza Division were positive for influenza.
- Over 99% of all subtyped influenza A viruses being reported to CDC were novel influenza A (H1N1) viruses.
- The proportion of deaths attributed to pneumonia and influenza (P&I) was below the epidemic threshold.
- One influenza-associated pediatric death was reported and was associated with novel influenza A (H1N1) virus infection.
- The proportion of outpatient visits for influenza-like illness (ILI) was below national and regionspecific baseline levels.
- Nine states reported geographically widespread influenza activity, 12 states and Puerto Rico reported regional influenza activity, 12 states and the District of Columbia reported local influenza activity, 16 states reported sporadic influenza activity, and one state did not report.

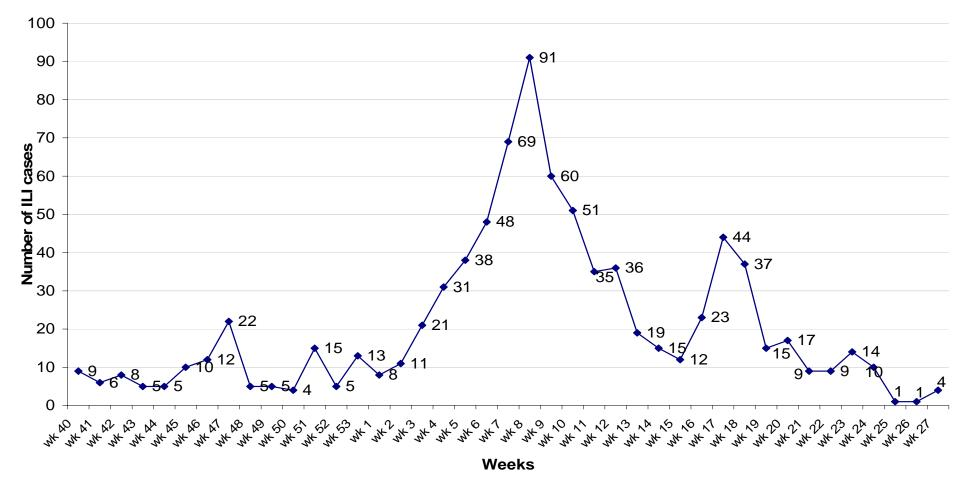
Delaware Influenza Surveillance:

Total Laboratory Confirmed Cases of Seasonal Influenza: 747 Influenza A: 461 Influenza B: 284 ** Influenza A&B: 2 Counties: • New Castle – 334 • Kent – 247 • Sussex – 166 Age Range: 13 days – 94 yrs Deaths: 1 reported in week 13 Total Unconfirmed Cases: 138 Influenza Activity for Week 27: Widespread

NOTE: DPH Laboratory ceased testing of Influenza B specimens May 3, 2009. The data provided above represents testing performed prior to May 3, 2009.

- No Activity: No laboratory-confirmed cases of influenza and no reported increase in the number of cases of ILI.
- Sporadic: Small numbers or isolated cases of laboratory-confirmed influenza cases or a single laboratory-confirmed influenza outbreak has been reported, but there is no increase in cases of ILI.
- **Local**: Outbreaks of influenza or increases in ILI cases and recent laboratory-confirmed influenza in a single region of the state.
- Regional: Outbreaks of influenza or increases in ILI and recent laboratory confirmed influenza in at least 2 but less than half the regions of the state. (This level of activity does not apply for small states with 4 or fewer regions.)
- Widespread: Outbreaks of influenza or increases in ILI cases and recent laboratory-confirmed influenza in at least half the regions of the state.

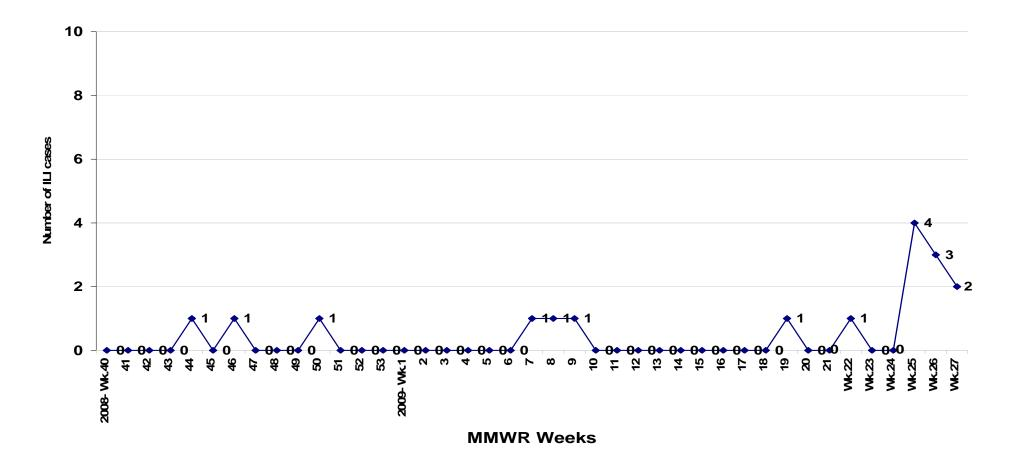
ILI cases reported from Sentinel providers 5 of 12 sentinel providers reporting



Note: This data is current as of distribution date and is subject to change.

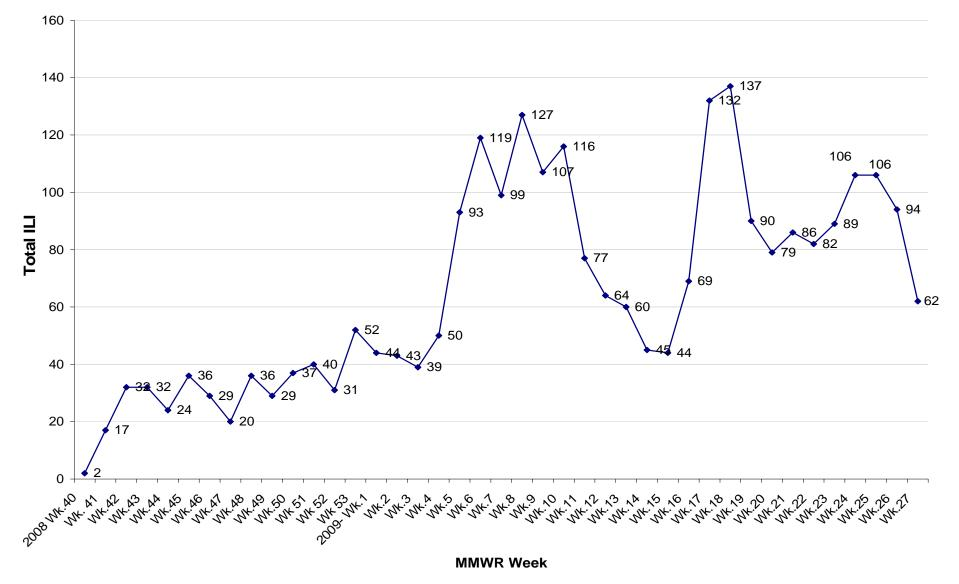
Starting with Week 16: Due to the H1N1 outbreak, ILI may be increased.

ILI cases reported from Corporations/LTCF 4 of 5* sites reporting (*one organization that previously reported is no longer participating)



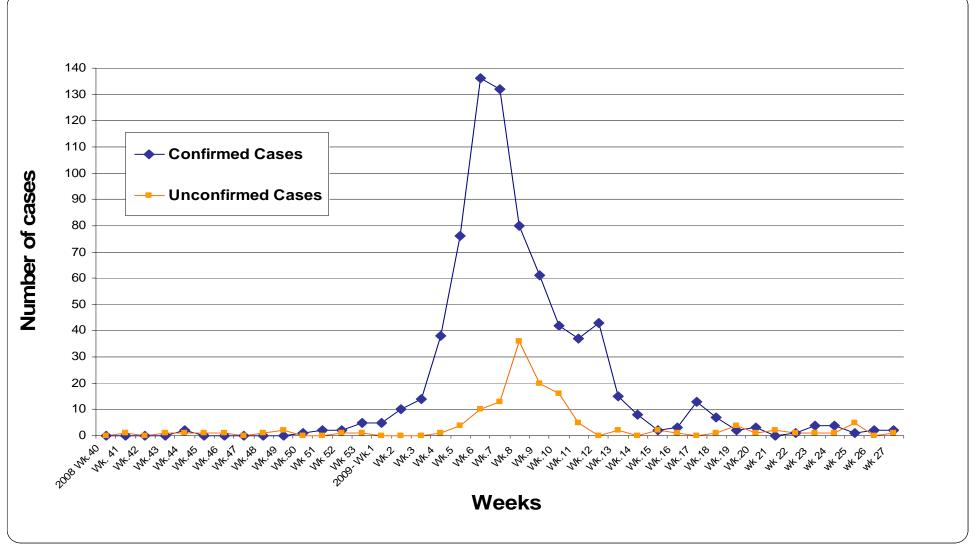
Note: This data is current as of distribution date and is subject to change Starting with Week 16: Due to the H1N1 outbreak, ILI may be increased.





Starting with Week 16: Due to the H1N1 outbreak, ILI may be increased.

2008-2009 Influenza season Confirmed and Unconfirmed Seasonal Influenza



*NOTE:

Confirmed cases: PCR (Polymerase Chain Reaction) positive or Influenza culture positive. Unconfirmed cases: Rapid assay positive, not confirmed with PCR or culture.

2008-2009 Influenza season Confirmed H1N1 Novel Influenza

