

Delaware Weekly Influenza Report Week 43 (October 21-October 27, 2012) Delaware Division of Public Health

National Synopsis-2012-2013:

NOTE: National data is updated Friday of each week. Please visit <u>http://www.cdc.gov/flu/weeklv/</u> for the most current information.

Both national and state data are provisional and subject to change as additional reports are received.

Delaware Influenza Surveillance 2012-2013:

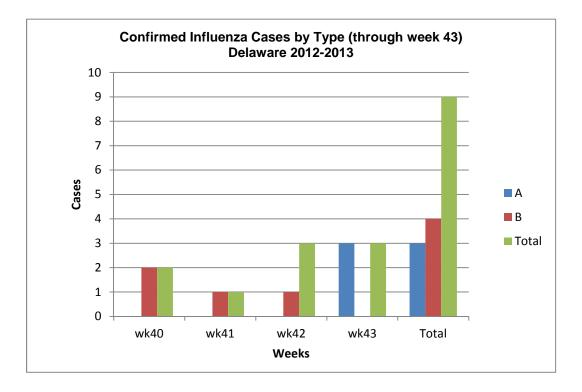
There were three confirmed cases of influenza Type A (H3N2) among Delawareans during week 43. NOTE: The 2012-2013 influenza season begins with week 40.

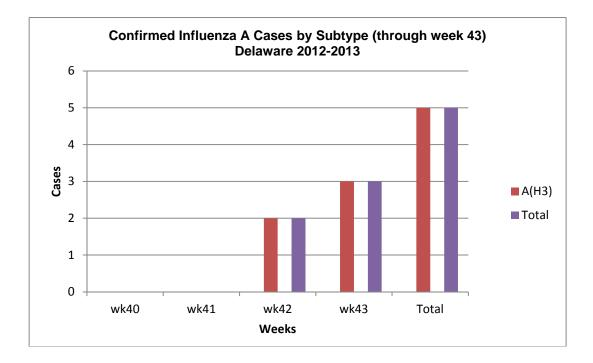
† Influenza positive and confirmed cases reported through week 43 (ending on October 27, 2012).

Confirmed Flu Cases	by Subtype	wk40	wk 41	wk 42	wk43	YTD	YTD Total	YTD Cnty%
	A (2009 H1)	0	0	0	0	0		
	A (H3)	0	0	2	3	5		
Statewide	A subtyping not performed	0	0	0	0	0	9	
	В	2	1	1	0	4		
	A (2009 H1)	0	0	0	0	0		
	A (H3)	0	0	2	0	2	3	
New Castle County	A subtyping not performed	0	0	0	0	0		33.33%
	В	0	1	0	0	1		
	A (2009 H1)	0	0	0	0	0	5	
	A (H3)	0	0	0	3	3		
Kent County	A subtyping not performed	0	0	0	0	0		55.55%
	В	1	0	1	0	2		
Sussex County	A (2009 H1)	0	0	0	0	0		
	A (H3)	0	0	0	0	0		
	A subtyping not performed	0	0	0	0	0	1	11.11%
	В	1	0	0	0	1		

Confirmed Flu C	ases by Age group	wk40	wk 41	wk 42	wk43	YTD	YTD Total	YTD Cnty%
	0-4 years	0	1	0	2	3		
	5-24 years	1	0	0	0	1		
Statewide	25-49 years	1	0	0	0	1	9	
	50-64 years	0	0	2	1	3		
	65+ years	0	0	1	0	1		
	0-4 years	0	1	0	0	1		33.33%
New Castle County	5-24 years	0	0	0	0	0	3	
	25-49 years	0	0	0	0	0		
	50-64 years	0	0	1	0	1		
	65+ years	0	0	1	0	1		
	0-4 years	0	0	0	2	2	5	55.55%
	5-24 years	1	0	0	0	1		
Kent County	25-49 years	0	0	0	0	0		
	50-64 years	0	0	0	1	1		
	65+ years	0	0	1	0	1		
Sussex County	0-4 years	0	0	0	0	0		
	5-24 years	0	0	0	0	0]	
	25-49 years	1	0	0	0	1	1	11.11%
	50-64 years	0	0	0	0	0		
	65+ years	0	0	0	0	0		

† Reports are by date of specimen collection, not the date the results are obtained. As a result, prior weeks' counts may be adjusted to reflect additional cases received.





Total Flu-related	Wk 40	Wk41	Wk42	WK43	Cumulative as of wk 43		
Hospitalization	0	0	1 ^{&}	0	1		

& Kent County, Age Group 65+

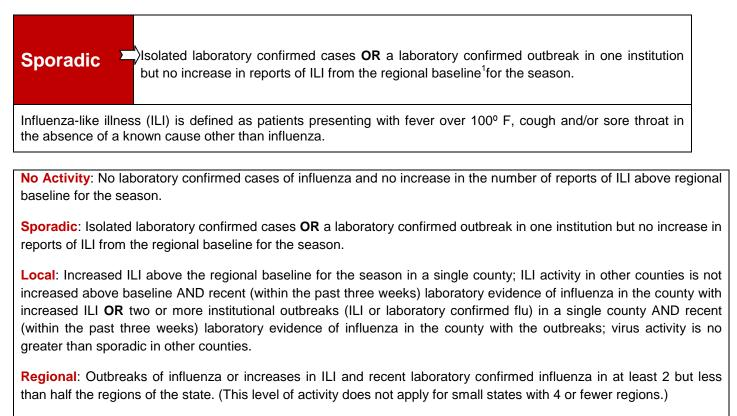
Total Flu-related	Wk 40	Wk41	Wk42	WK43	Cumulative as of wk 43
Deaths	0	0	0	0	0

Annual Seasonal Flu Case Totals				
2004-2005	995			
2005-2006	541			
2006 -2007	508			
2007-2008	1401			
2008-2009	738			
2009-2010	2247			
2010-2011	1470			
2011-2012	262			
2012-2013	09			

NOTE: The data provided may not be a true reflection of the total number of people who have been

- infected with influenza virus in Delaware, chiefly due to the following:
- Many people ill with influenza-like symptoms do not seek medical care; and
- Many who do seek medical care are not tested for influenza.

Level of Influenza Activity in Delaware, Week 43:



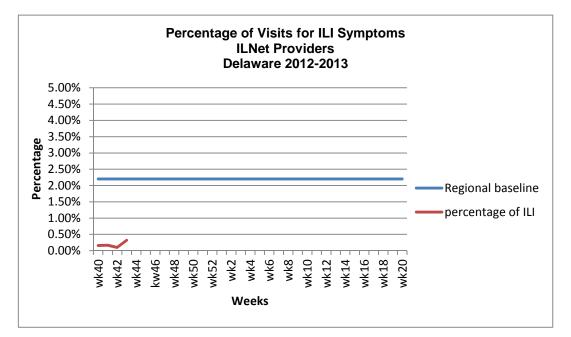
Widespread: Increase in ILI reports above the regional baseline and/or institutional outbreaks of influenza (ILI or lab confirmed) AND recent (within the past 3 weeks) laboratory confirmed influenza in at least two of the three counties.

¹2012-2013 Region3 (DE, DC, MD, PA, VA & WV) Baseline=2.20%.

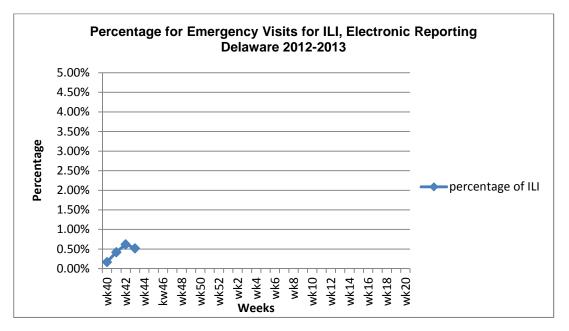
ILINet (Sentinel) Provider Surveillance Network:

An ILINet (Sentinel) provider conducts surveillance for influenza-like illness (ILI) in collaboration with the Division of Public Health and the Centers for Disease Control and Prevention. Data reported by ILINet providers, in combination with other influenza surveillance data, provides a national and statewide picture of influenza activity in the U.S.

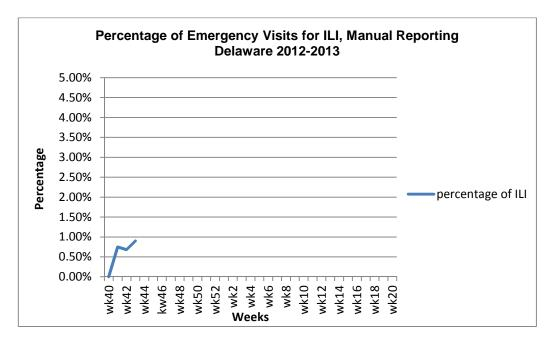
Influenza-Like Illness Reported from ILINet Providers (7of 19 Reporting)



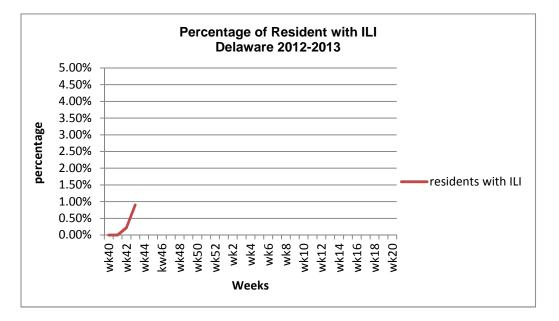
Hospital Electronic Surveillance Data-Delaware 2012-2013 (7 of 7 hospitals reporting): A.I. DuPont, Bayhealth Kent & Milford, Beebe Medical Center, Christiana, Wilmington and St. Francis Hospital



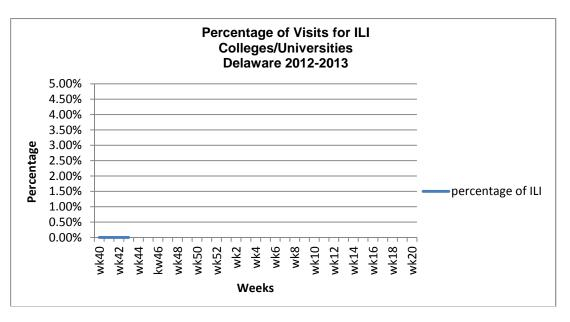
Hospital Manual Surveillance Data-Delaware 2012-2013:1 of 1 Hospital reporting (Nanticoke Memorial Hospital)



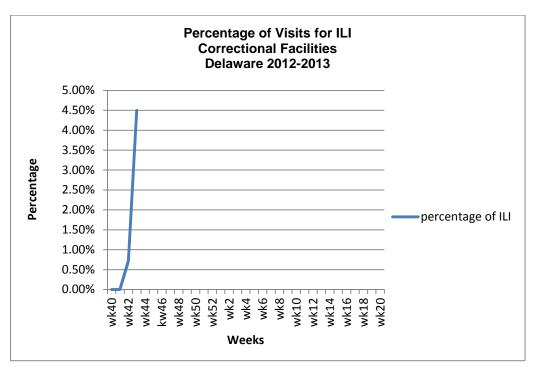
Influenza-Like Illness (ILI) reported by Long Term Care Facilities (LTCFs) – Delaware 2012-2013 5 of 19 reporting



Influenza-Like Illness (ILI) reported by Colleges/Universities–Delaware 2012-2013: 1 of 3 schools reporting (University of Delaware)



Influenza-Like Illness (ILI) reported by Correctional Facilities–Delaware 2012-2013: 7 of 10 reporting



Influenza-Like Illness (ILI) reported by Federally Qualified Health Centers and Daycare Providers Delaware 2012-2013: No reports had been received at the time this report was compiled.

The Division of Public Health is committed to serving you better. If you have not found the answers to your questions, please visit <u>flu.delaware.gov</u> or call (302)744-4704.