HEALTH FUND ADVISORY COUNCIL MEETING



SEPTEMBER 20, 2022

Molly Magarik, MS
Cabinet Secretary
Department of Health and Social Services

AGENDA

- Welcome and Introductions
- Approval of Minutes
 - October 26, 202 | Meeting
- Litigation Update
- Budget Update
- Overview of Delaware Health Trends
- Innovation Fund Update
- Process for Developing FY 24 Recommendations
- Public Comment
- Adjournment





APPROVAL OF OCTOBER 26, 2021 MEETING MINUTES



LITIGATION UPDATE

VANESSA KASSAB, DEPUTY ATTORNEY GENERAL



FY 24 BUDGET UPDATE

ANDREA GODFREY, OFFICE OF MANAGEMENT AND BUDGET (OMB)





Agenda

- FY 2023 Budget Package Overview
- DEFAC Revenue Forecast
- Cost Drivers
- Spending Limitations
- FY 2024 and What's Next



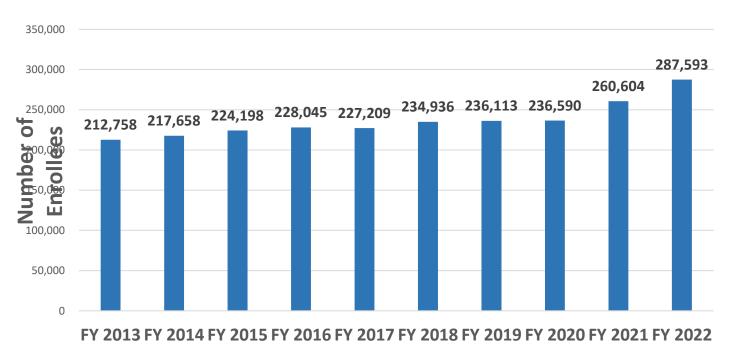


0	General Fund Operating Budget\$5,099.7 I
	 GF Operating Budget Growth 6.8% (\$328.2M)
0	One-Time Supplemental\$378.6 M
0	Bond and Capital Improvements Act\$1,458.8 M
	 State Capital Projects
	Transportation Authorizations \$310.7 M
0	Grants-In-Aid\$69.4 M
\bigcirc	Budget Stabilization Fund\$402.6 M

DEFAC: Five Year Revenue Forecast

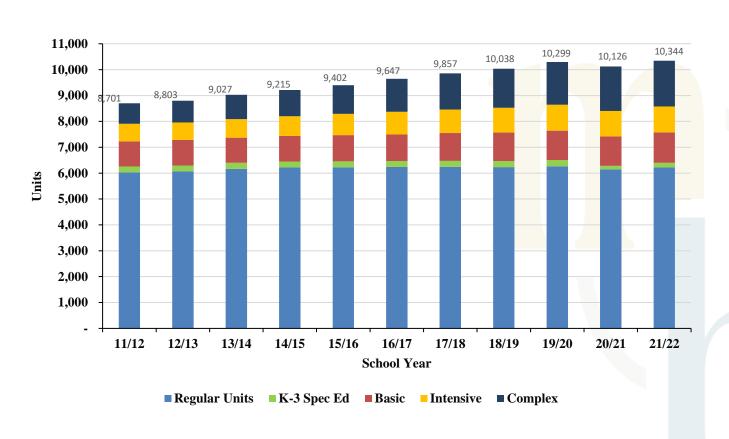


Cost Drivers: Avg. Enrollment for Medicaid





Cost Drivers: Public Education Student Units





- 98% Appropriation Limit
- 2% Set-Aside
- Executive Order 21
 - EO is Non-binding to the General Assembly
- Debt Issuance

DE Constitution Article VIII: https://delcode.delaware.gov/constitution/index.shtml

29 Del. Code §7422: https://delcode.delaware.gov/

EO 21: https://governor.delaware.gov/executive-orders/eo21/

What does this mean for FY 2024?

- Updated revenue forecast
 - October 17
 - December 19
- Budgetary issues:
 - 1. Anticipate less resources in FY 24
 - 2. Mandatory cost increases (Door Openers) estimated at \$270M⁺



What's Next?

- ❖ October 14, 2022 Agency Budget Submissions Due ❖ February Bond Committee Public Hearings
- October 17, 2022 DEFAC Meeting
- ❖ November 2022 OMB Public Hearings
- ❖ December 19, 2022 DEFAC Meeting
- January 2024 Governor's Recommended Budgets
- February JFC Public Hearings

- ❖ March 20, 2023 DEFAC Meeting
- ❖ May 15, 2023 DEFAC Meeting
- ❖ May JFC Markup Operating Budget
- ❖ June 16, 2023 DEFAC Meeting
- June Bond Bill Markup Capital Budget







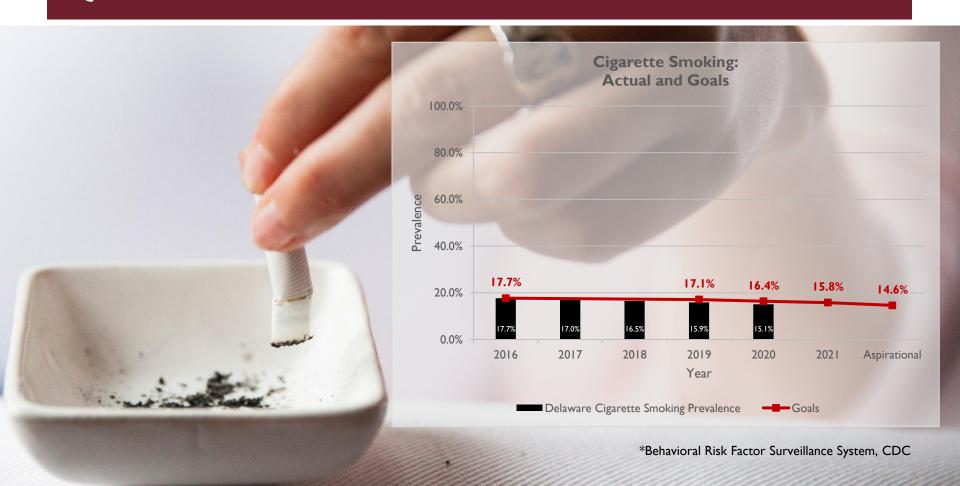


OVERVIEW OF DELAWARE HEALTH TRENDS

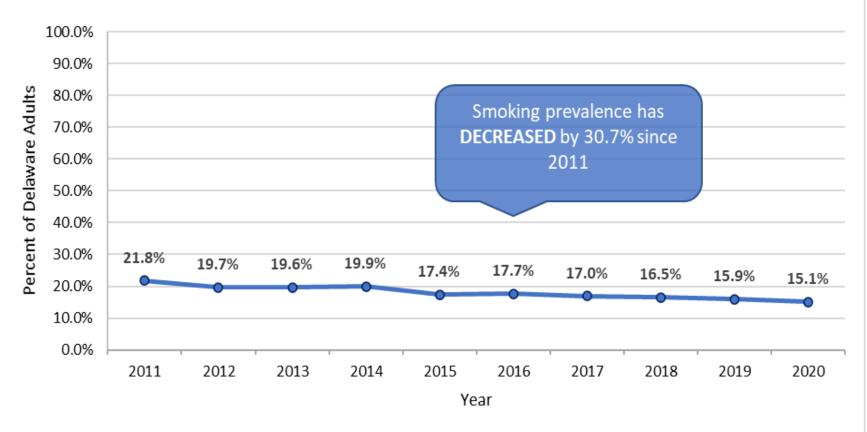


TOBACCO USE

QUALITY BENCHMARK FOR TOBACCO USE

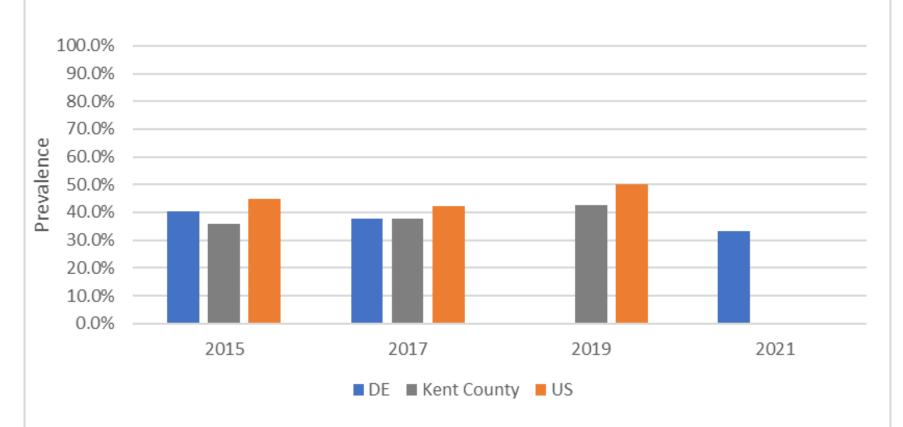


Delaware Adult Cigarette Smoking Prevalence, 2011-2020



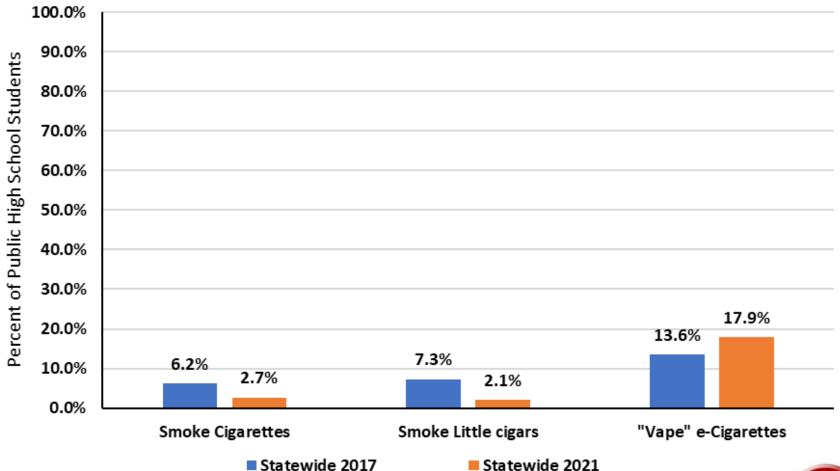
Source: Delaware Health & Social Services, Division of Public Health, Behavioral Risk Factor Survey (BRFS), 2011-2020

High School Students who EVER Used Electronic Vapor Products, 2015-2021



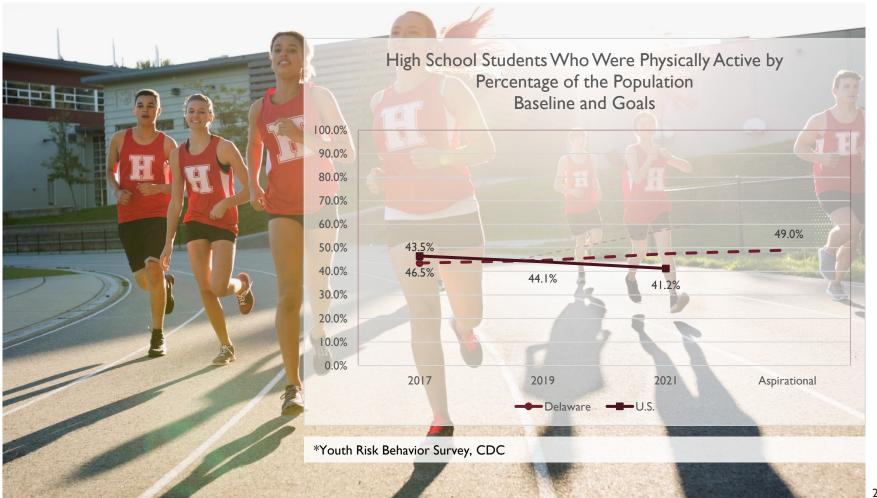
Source: Delaware Health & Social Services, Division of Public Health, Youth Risk Behavior Survey (YRBSS), 1999-2021

Comparision of Current Use of Different Tobacco Products, Statewide 2017 and 2021





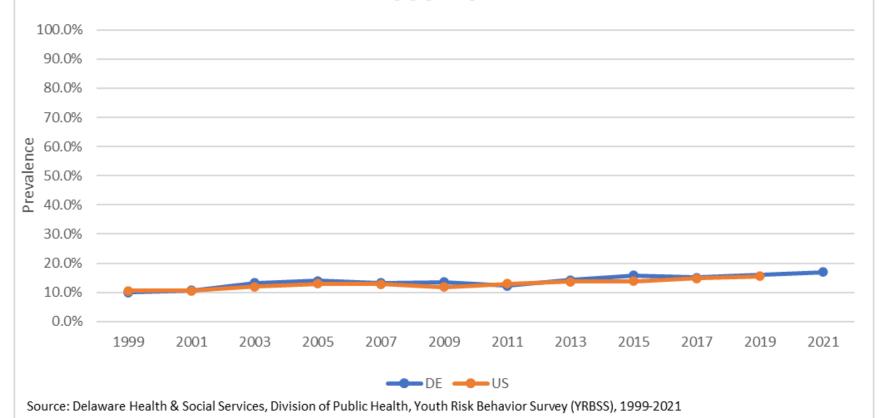
QUALITY BENCHMARK FOR HIGH SCHOOL STUDENTS WHO WERE PHYSICALLY ACTIVE

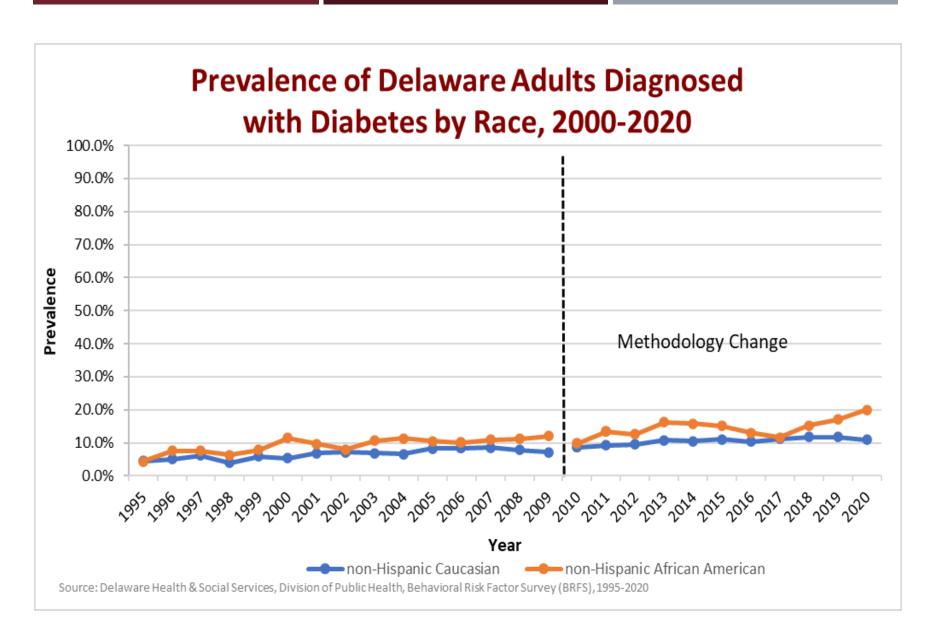




CHRONIC DISEASES

High School Students who were Obese, DE and US, 1999-2021



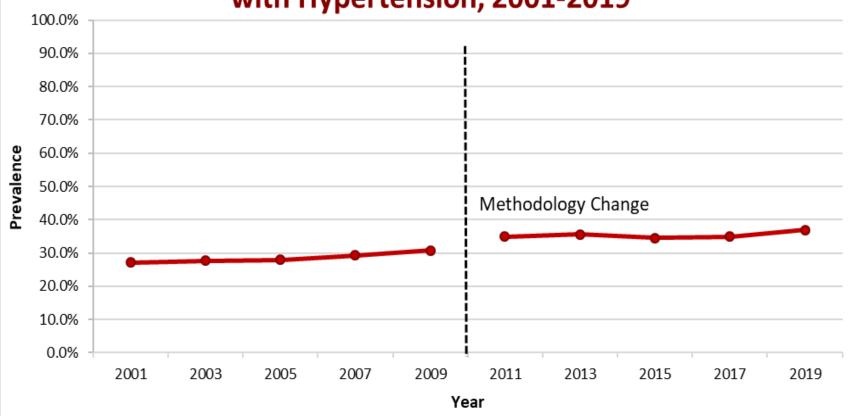


OBESITY/OVERWEIGHT

- Obesity: 21.2 percent of obese Delaware adults have diabetes, compared to 4.7 percent of normal weight Delaware adults.
- Overweight: 10.8 percent of overweight Delaware adults have diabetes, compared to 4.7 percent of normal weight Delaware adults.







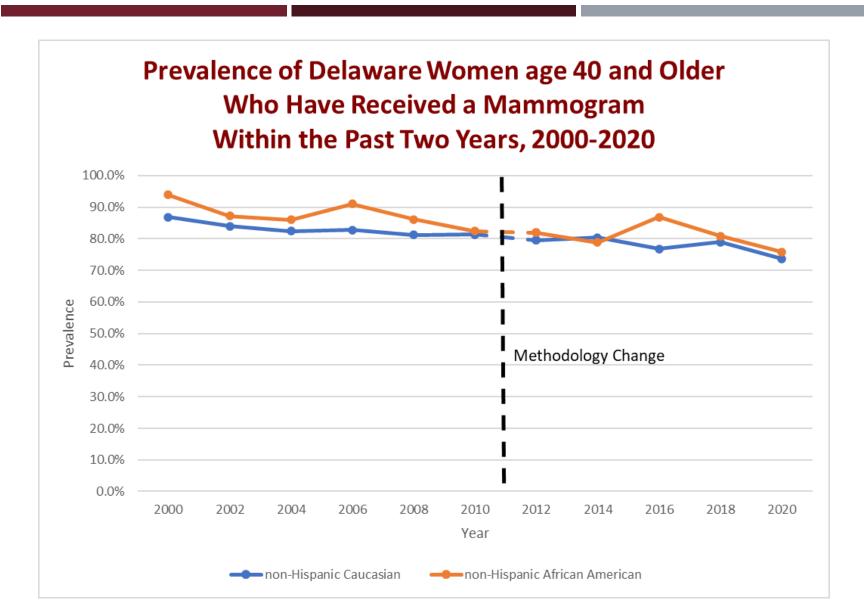
Source: Delaware Health & Social Services, Division of Public Health, Behavioral Risk Factor Survey (BRFS), 2001-2019

COVID-19 AND CHRONIC DISEASE

- Linked to increased severe illness and negative outcomes:
 - OBESITY
 - PREDIABETES
 - DIABETES
 - HYPERTENSION
- COVID-19 Illness is also linked to new onset diabetes
 - Could affect diabetes prevalence estimates in the upcoming years

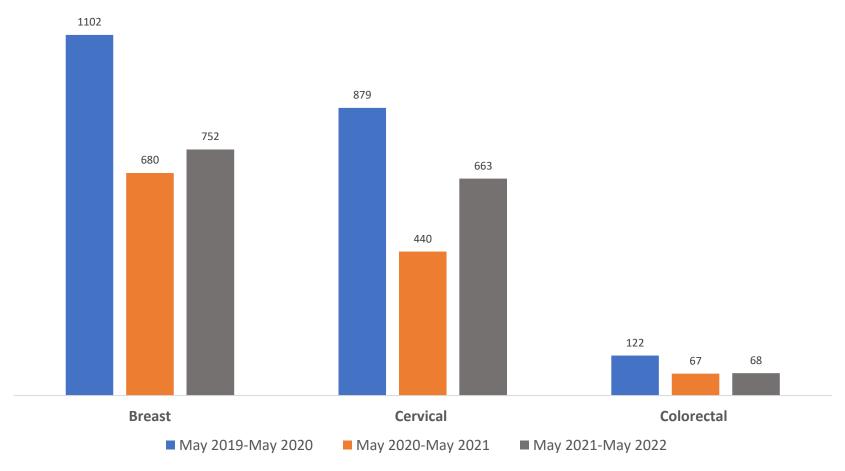


CANCER SCREENING

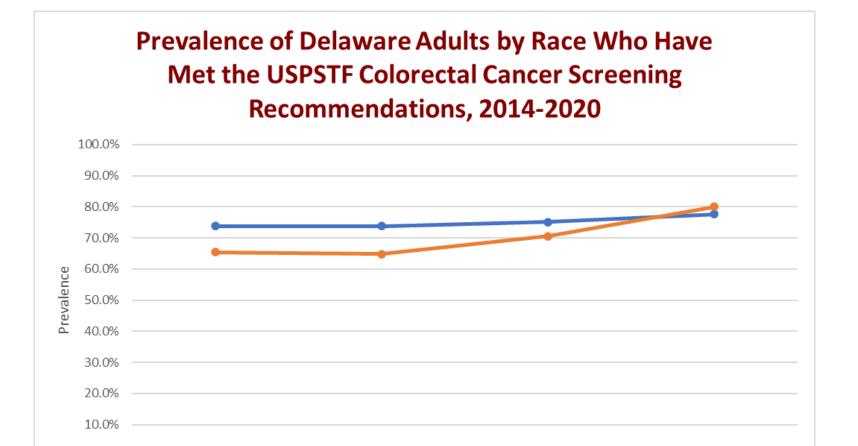


Source: DHSS, DPH, Behavioral Risk Factor Survey, 2000-2020

Screening for Life clients screened for cancer, Delaware, May 2019 to May 2022



Source: Delaware Department of Health and Social Services, Division of Public Health, Screening For Life (SFL) program, August 2022



2016

Year

non-Hispanic Caucasian non-Hispanic African American

2018

2020

2014

0.0% -

ESTIMATED ECONOMIC COSTS OF CANCER

- According to the National Institutes of Health, the projected National total cost of cancer care in 2030:
 - \$245 Billion
 - 30% increase from 2015
 - Lung Cancer, Prostate Cancer and Breast Cancer estimated to have the largest expenditures.
 - Thyroid cancer, melanoma, kidney cancer are projected to increase by at least 50% between 2019 and 2030.



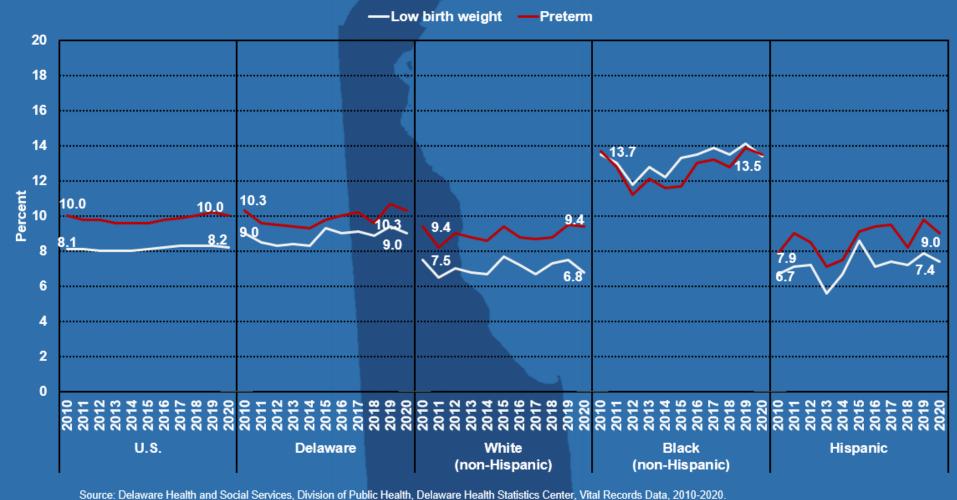
Mariotto AB, Yabroff KR, Shao Y, Feuer EJ, Brown ML. Projections of the cost of cancer care in the United States: 2010-2020 [published correction appears in J Natl Cancer Inst. 2011 Apr 20;103(8):699]. J Natl Cancer Inst. 2011;103(2):117-128. doi:10.1093/jnci/djq495



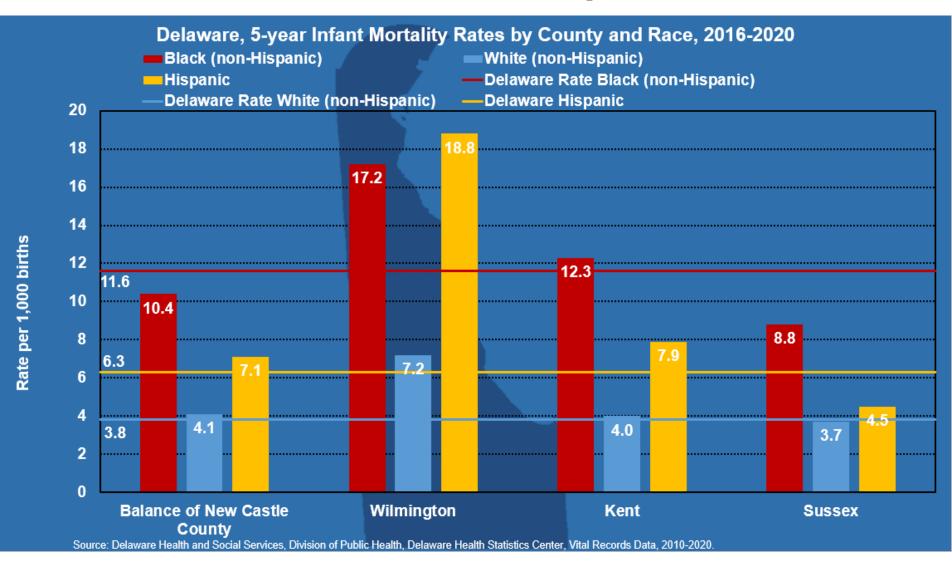
MATERNAL AND CHILD HEALTH

Preterm Births

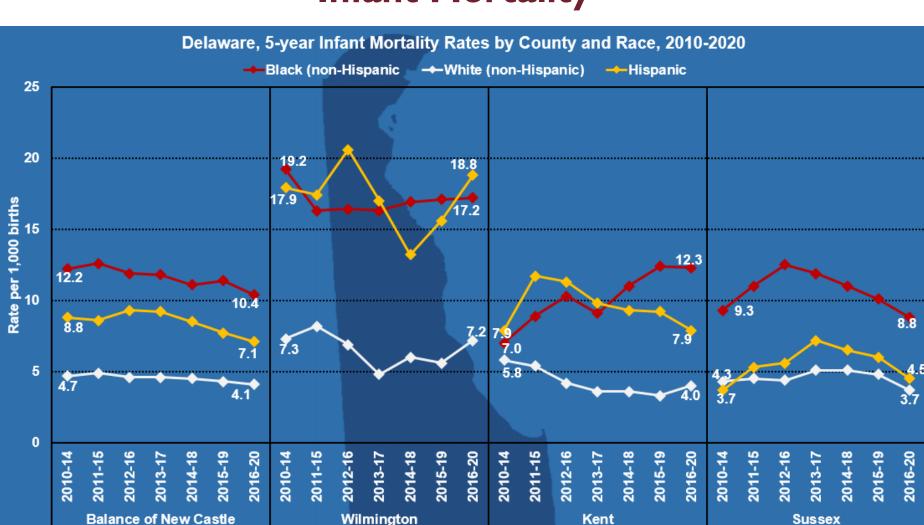
Low birth weight and Preterm births in the U.S., Delaware, and Race and Ethnicity, 2010-2020



Infant Mortality



Infant Mortality

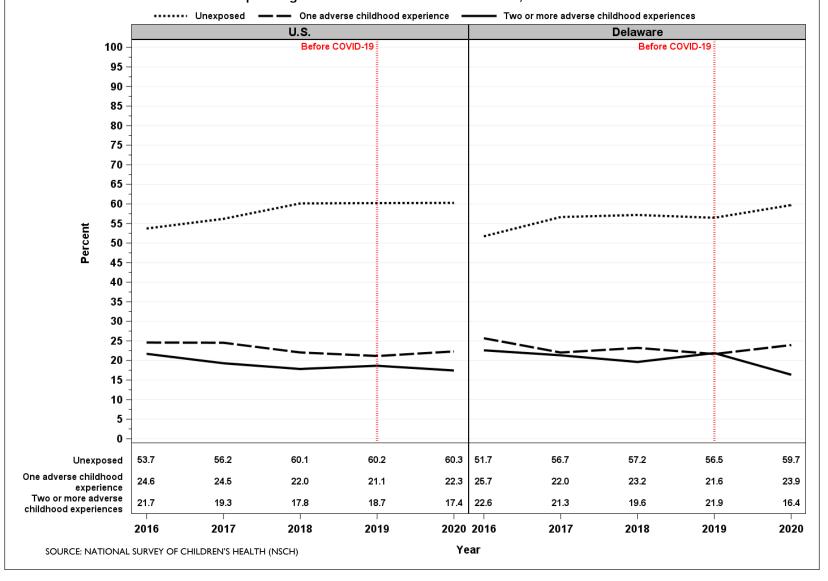


Notes: Rates fewer than 20 cases in the numerator does not meet the reliability of precision

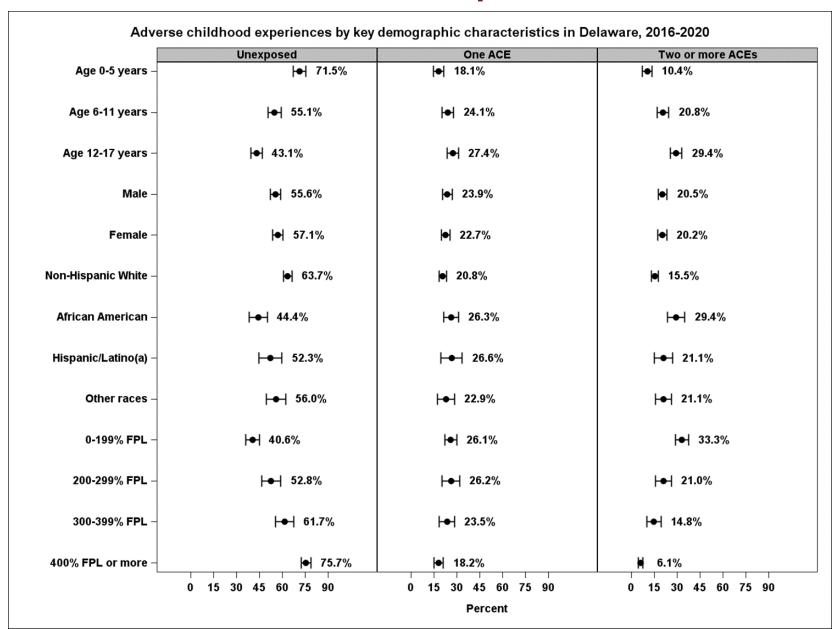
Source: Delaware Health and Social Services, Division of Public Health, Delaware Health Statistics Center, Vital Records Data, 2010-2019

Adverse Childhood Experiences

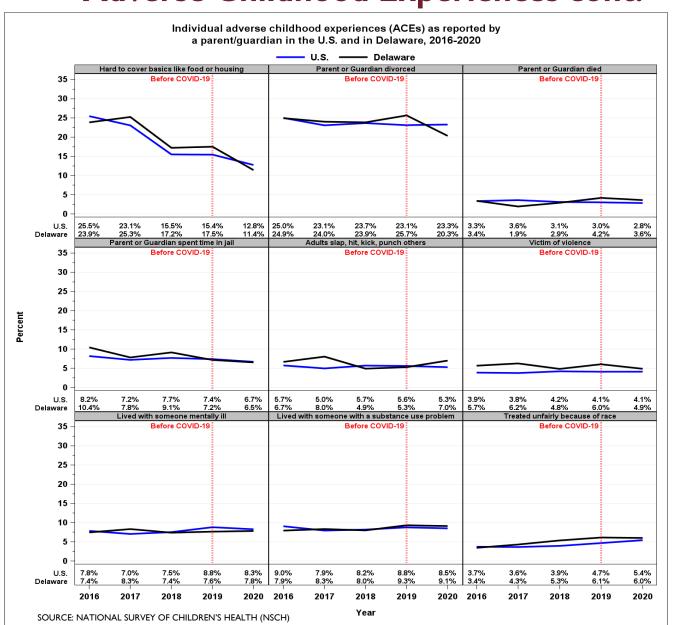
Adverse childhood experiences (ACEs) composite measure as reported by a parent/quardian in the U.S. and in Delaware, 2016-2020



Adverse Childhood Experiences cont.

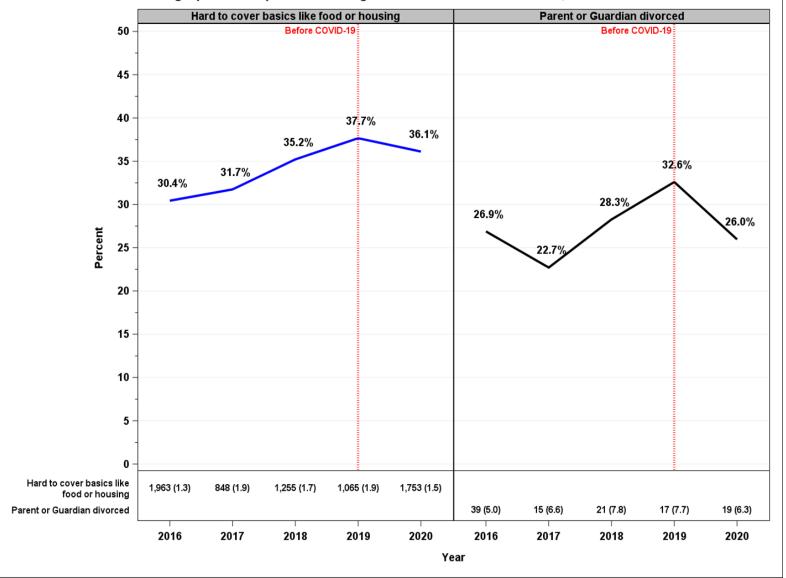


Adverse Childhood Experiences cont.

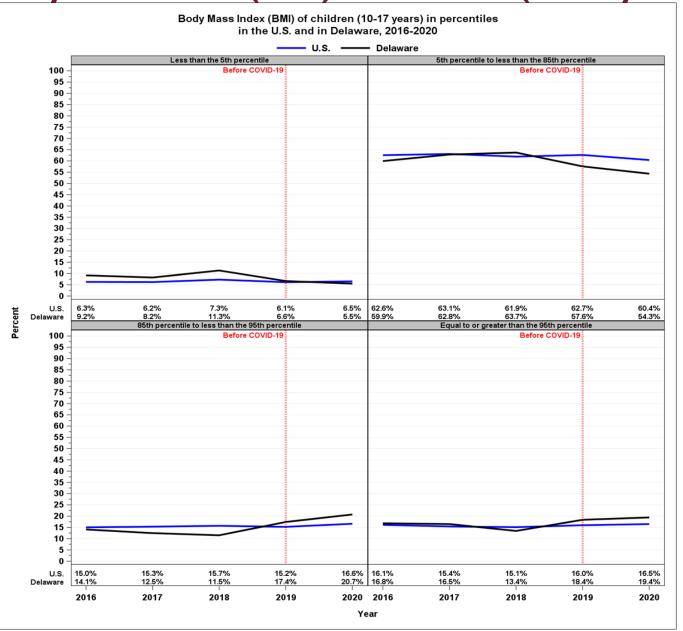


Developmental Screening

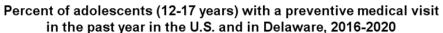
Percent of children (9-35 months) who received a developmental screening using a parent-completed screening tool in the U.S. and in Delaware, 2016-2020

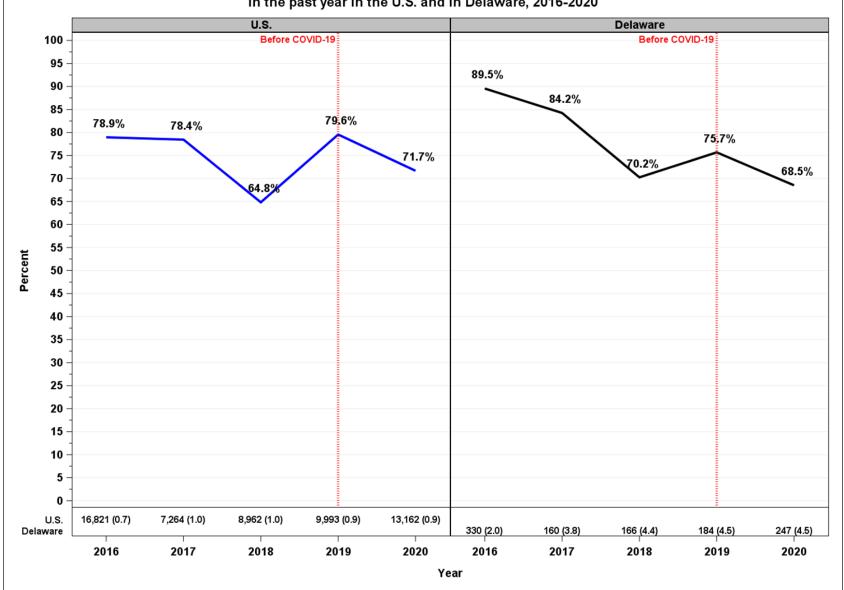


Body Mass Index (BMI) of Children (10-17 years)



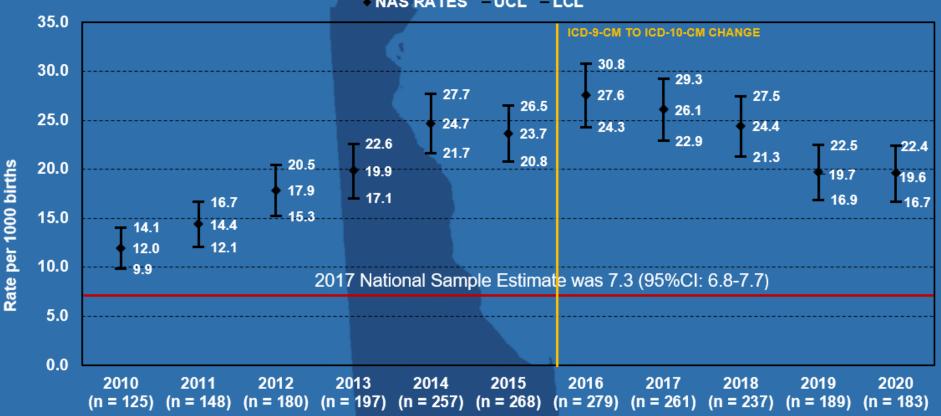
Adolescent Well Visit





Neonatal Abstinence Syndrome



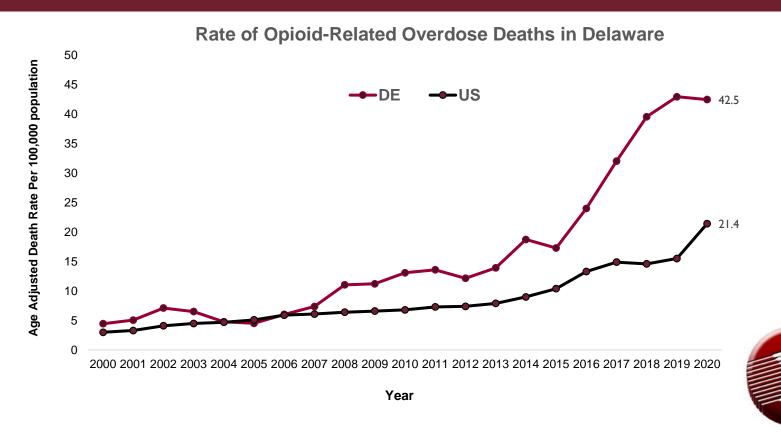


Source: Delaware Health and Social Services, Division of Public Health, Delaware Health Statistics Center, Hospital Discharge and Vital Records Data, 2010-2020.
*Rates are presented with 95% confidence intervals; UCL = upper confidence limit, LCL = lower confidence limit
2015 data contains ICD-9-CM and ICD-10-CM changes. ICD-9-CM excludes iatrogenic cases.



SUBSTANCE MISUSE AND MENTAL HEALTH

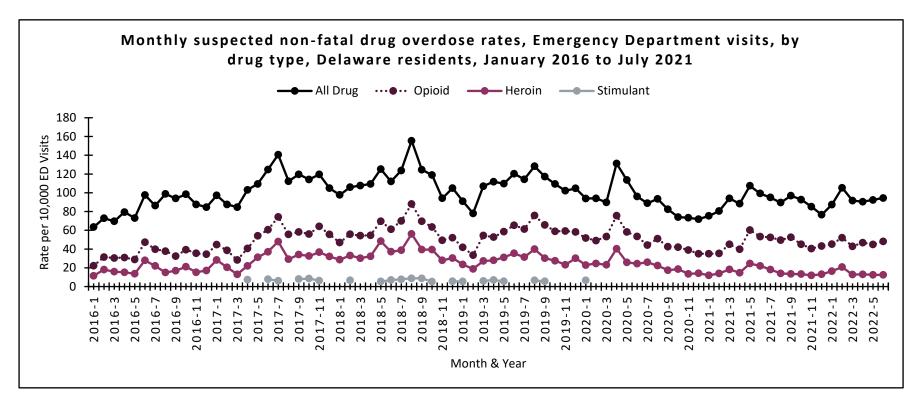
REVERSING THE OPIOID CRISIS



Source: Delaware Health and Social Services, Division of Public Health, Delaware Health Statistics Center

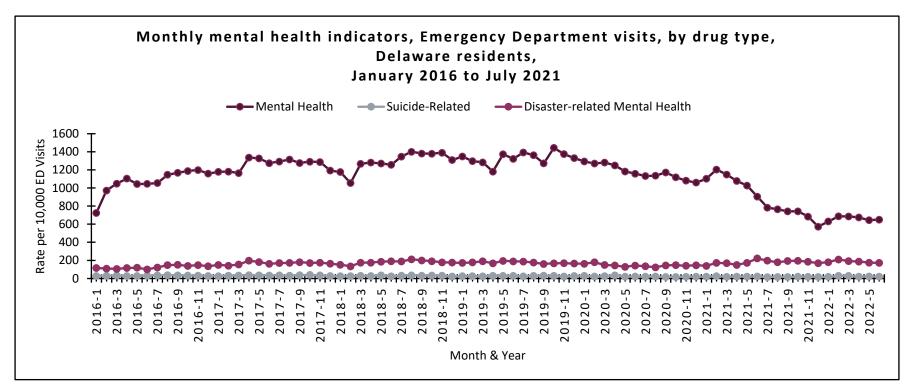
Note: Age-adjusted rates are based on the 2000 US standard population. Population estimates are from the Delaware Population Consortium.

SUSPECTED NON-FATAL DRUG OVERDOSE EMERGENCY RATES



Data source: Delaware Department Health and Social Services, Division of Public, Health Statistics Center and Delaware Electronic Surveillance System for the Early Notification of Community-based Epidemics (DE-ESSENCE). Notes: All drug, opioid, heroin, and stimulant categories were defined using syndromic surveillance definitions found in the National Syndromic Surveillance Platform (NSSP) and utilized in the Overdose Data to Action Technical Guidance for the Drug Overdose Surveillance and Epidemiology (DOSE) System, as of August 30, 2022. Rates based on counts less than 20 were suppressed.

MENTAL HEALTH EMERGENCY RATES



Data source: Delaware Department Health and Social Services, Division of Public, Health Statistics Center and Delaware Electronic Surveillance System for the Early Notification of Community-based Epidemics (DE-ESSENCE). Notes: Mental health, suicide-related, and disaster-related mental health were defined using syndromic surveillance definitions found in the National Syndromic Surveillance Platform (NSSP) and utilized in the Overdose Data to Action Technical Guidance for the Drug Overdose Surveillance and Epidemiology (DOSE) System, as of August 30, 2022. Rates based on counts less than 20 were suppressed.



HEALTHY COMMUNITIES DELAWARE INNOVATION FUNDING UPDATE

Healthy Communities Delaware

Network of community and investment partners working to improve health, well-being and equity

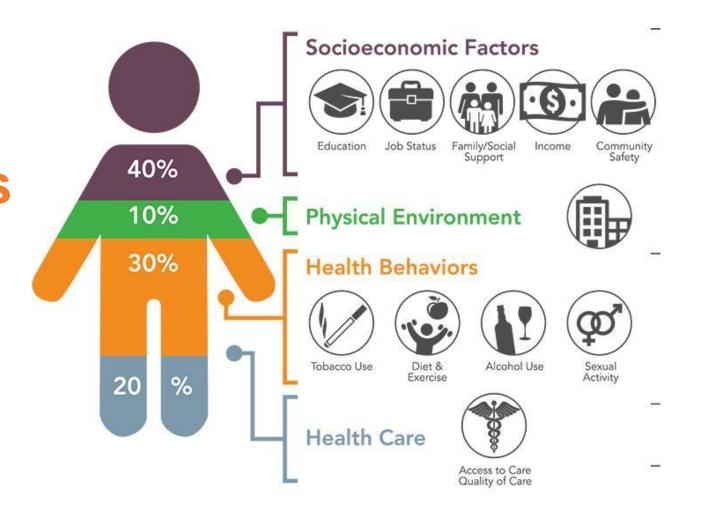
Backbone Managed as a Public-Private Partnership among:

- Delaware Division of Public Health
- Delaware Community Foundation
- University of Delaware Partnership for Healthy Communities

Photo: WestSide, Wilmington. Latin American Community Center.



Place matters for our well-being



Vital Conditions/SDOH for Well-Being and Equity

What makes a healthy, safe and vibrant community of opportunity?

Community Vital Conditions/SDOH: What all people need all the time to reach our full potential.

HCD partners with communities to accelerate improvements in vital conditions/SDOH.

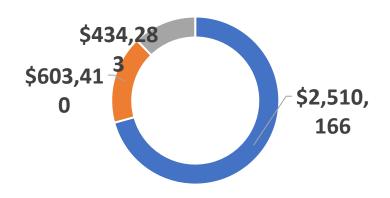


VITAL CONDITIONS

Investments in HCD Communities: FY20 – FY22

Total	\$ 3,547,859.00	
(other sources)	\$ 715,911.00	
Aligned Investments		
	\$ 2,631,946.00	
From HFAC	\$ 2,831,948.00	

^{**}Not including \$1.5 million from HFAC for FY23



- Disbursed
- Granted but not yet disbursed
- Encumbered for FY23 investment

Alignment for Sustained Investment

HCD invests in the communitybased infrastructure needed for equitable change.

- 14 geographic communities
- **18** community-based partners
- 5 investment partners





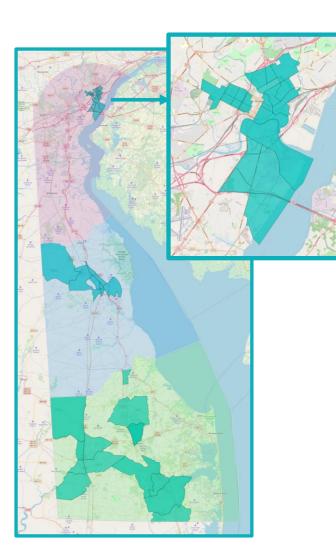












HCD Community Partners

KENT COUNTY

Cheswold/Lenape Census District Greenbridge CDC

Dover NCALL

Central Delaware Habitat for Humanity

SUSSEX COUNTY

Ellendale/New Hope Rd. SERCAP

Georgetown

The Springboard Collaborative

Seaford

Seaford Community of Hope

Bridgeville

Town of Bridgeville Cornerstone Community Center

Georgetown, Bridgeville, Seaford, Milford La Esperanza

NEW CASTLE COUNTY

West Side, Wilmington Be Ready CDC

Cornerstone West CDC Latin American Community Center

Eastside, Wilmington

Central Baptist CDC
Habitat for Humanity of New Castle County

Northeast, Wilmington

Collaborate Northeast Habitat for Humanity of New Castle County

West Center City, Wilmington

Wilmington Alliance

Southbridge, Wilmington

South Wilmington Plans

South Wilmington Planning Network

Northwest, Wilmington

Jefferson Street Center

Rt. 9 Corridor, New Castle

Rt. 9 Master Plan Monitoring Committee New Castle Prevention Coalition >3000

Hispanic individuals provided resource navigation

5 library resource hubs established

27 families provided internet access and computers

>450 revitalization services completed for community, homes and businesses

affordable housing units in progress

3 community gardens maintained

3 MPH students partnered with communities for practice-based learning

1 housing market analysis

1 housing development plan

7 residents received leadership training

12 staff members employed to support community change

6 community needs assessments and action plans

early learning c

1 farmers market launched

early learning center outfitted with furniture and equipment

1 community hub gym revitalization

>5000

families served healthy foods via mobile food pantries or home delivery **2** playground designs

1 park renovation plan

1 park mural

architectural plan for community center

West Side Revitalization Plan (2012-2022)

EXAMPLE: West Side, WilmingtonBe Ready Community Development Corporation

Year 1 (July '20 – June '21)	Year 2 (July '21 – June '22)	Year 3 (July '22– June '23)
Increased capacity to support community change 1 staff member employed	Increased capacity to support community change 2 staff members employed	Increased capacity to support community change 3 staff members employed
Increased affordable housing 6 units of affordable housing units developed and fully occupied (Phase I Development) Planning documents completed (Phase II Development)		Increased affordable housing 12 units of affordable housing units developed (Phase II Development Project) 9 units of transitional housing units renovated
Increased economic development 16,000 sq ft of commercial space complete (Phase I Development Project) 1 commercial lease signed with small business incubator		Increased economic development 4,250 sq. ft. of commercial space (Phase II Development Project)
	Increased civic muscle & leadership Supported civic association	Increased civic muscle & leadership Formal civic association leadership structure established and increased resident membership





Current Investment Opportunities: Pipeline

- Staff to steward implementation of community plans
- Affordable housing development
- Healthy and safe homes assessment and repair
- Restoration of landmark building as community hub
- Youth activities
- Community beautification, blight reduction
- Vacant lot greening
- Park and playground revitalization
- Community gardens and green space maintenance
- Workforce & small biz development programs
- Bike paths, shelters at public bus stops





Thank you!

We thank the Health Fund Advisory Council for its investments to improve health equity in Delaware, and hope that you will continue to invest in HCD and our partner communities.

We are working together to create healthy, safe and vibrant communities across Delaware, where all people can thrive.





PROCESS FOR DEVELOPING FY 24 RECOMMENDATIONS

FY 24 TIMELINE

- September
 - 9/20- Meeting #1
 - Overview of settlement and budget
 - Review of applications and recommendation scenarios
- October
 - I0/I2- Meeting #2
 - Review recommendation scenarios
- November
 - 11/01- Meeting #3
 - Vote on final recommendations
 - II/I5- Recommendations due to Governor Carney and the General Assembly
- Questions?





PUBLIC COMMENT

NEXT PUBLIC MEETINGS:

- Wednesday, October 12, 2022
 - 1:00 pm 3:00 pm
 - Virtual
- Tuesday, November 1, 2022
 - 1:00 pm 3:00 pm
 - Virtual



THANKYOU